

# Wall cladding options

un

## Touching nature. Visions in wood.

OUR DESIGN SECRET: EMBRACE DIVERSITY. WE ALLOW THE MORE UNREFINED TYPES THEIR **OWN CHARACTER.** 

NATURAL WOOD PANELS WITH A MULTI-DIMENSIONAL EFFECT. THIS IS WHAT MAKES CUBE AND GALLERIA SO ATMOSPHERIC AND SO UNIQUE.

THERE IS NO MATERIAL MORE NATURAL THAN THIS.



ENVIRONMENTALLY-FRIENDLY PRODUCTION. WOOD SOURCED FROM SUSTAINABLY MANAGED FORESTS. MANUAL ASSEMBLY ENSURES HIGH QUALITY MANUFACTURING. TIMELESS BEAUTY OF ITS PRODUCTS ADDING CHARACTER TO ANY INTERIOR.

> WOOD IS SIMPLE, NATURAL AND BEAUTIFUL. WE WANT TO ENHANCE THIS BEAUTY BY CLASSIC DESIGN THAT WORKS ALL OVER THE PLACE.


## Admonter. Is unique.

#### CUBE EXCELLENT.

#### FEEL FREE TO TOUCH. CUBE EXUDES TRUE CRAFTMANSHIP.

Laying the floor is simplicity itself thanks to the tongue & groove profile. And this is the only bit with CUBE that is actually level. That, of course, is the whole point of it. This natural wood panel forms part of the Admonter ELEMENTs range, and its appeal comes from its multi-dimensional nature.

Totally enchanting. Walls, ceilings, furniture and objects all automatically gain that extra charm factor from CUBE. Our range comprises nine different designs. There are two additional special options made from sunbaked reclaimed wood and reclaimed alder. Each of these separate products has a grain pattern, a finish and a format that suits it perfectly.

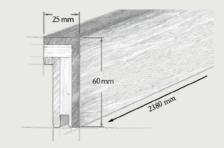


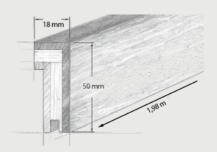
		Top layer Thickn. app.	Texture	Finish	Format (mm) approx.
1	Reclaimed Wood Alder grey	6-10	rough sawn	untreated	21 x 281 x 1645
2	Reclaimed Wood sunbaked	6-10	rough sawn	untreated	21 x 281 x 1645
3	Oak	3-6	rough sawn	natural oiled	18 x 237 x 1237
4	Oak medium	3-6	rough sawn	natural oiled	18 x 237 x 1237
5	Larch white	3-6	sanded	white oiled	18 x 237 x 1237
6	Stone Pine	3-6	brushed	natural oiled	18 x 237 x 1237
7	Stone Pine white	3-6	brushed	white oiled	18 x 237 x 1237

# CUBE ACCESSORIES

MATCHING TRIM Reclaimed wood alder grey and Reclaimed wood sunbaked

MATCHING TRIM For all other products







#### CUBE TABLE Size approx.1030 x 600 mm




#### GALLERIA UNIQUE.

UNIQUE, THE FEELING OF ADMONTER WOOD.

The wall cladding elements Galleria give the interesting look of floor boards on the wall. They offer individual and deep textures that would be beyond the possibility of a board structure that would be laid on a floor.

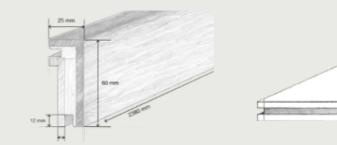
Admonter wood goes up on walls. The new wall cladding elements Galleria in plank-design offer individual and deep textures beyond the possibilities of a floorboard. Fascinating variety. Fast and easy in handling.



		Top layer Thickn. app.	Texture	Finish	Format (mm) approx.
1	Reclaimed Wood hacked H3	8	hacked	untreated / natural oiled	19 x 244 x 1800/2100/2250
2	Reclaimed Wood Alder grey	7-9	rough sawn	untreated	19 x 244 x 1800/2100/2250
3	Recl. Wood sunbaked brushed	7-9	brushed	untreated	19 x 244 x 1800/2100/2250
4	Reclaimed Wood Larch brushed	5	brushed	untreated / natural oiled	19 x 244 x 1800/2100/2250
5	Reclaimed Wood Larch relief	5	relief	untreated / natural oiled	19 x 244 x 2400
6	Reclaimed Wood hacked H2	6	hacked	untreated / natural oiled	19 x 244 x 1800/2100/2250
7	Reclaimed Wood Extreme	5	rough sawn	untreated / natural oiled	19 x 244 x 1800/2100/2250
8	Oak rustic brushed	3,6	brushed	untreated / natural oiled	19 x 244 x 2400
9	Spruce aged character white	5	character	untreated / natural oiled	19 x 244 x 2400
10	Spruce aged brushed	5	brushed	untreated / natural oiled	19 x 244 x 2400
11	Spruce aged relief	5	relief	untreated / natural oiled	19 x 244 x 2400
12	Spruce brushed	6	brushed	untreated / natural oiled	19 x 244 x 2400

#### GALLERIA ACCESSORIES

MATCHING TRIM For all GALLERIA products INSTALLATION Grooved on all four sides with false tongue





METAL FIXING For a simple installation; 100 pcs. / pack - sufficient for approx. 9 m<sup>2</sup>





#### **CREATIVE WALL DESIGN GALLERIA IMPRESSION**


GALLERIA Impression offers two striking types of murals. Printed with natural materials, the wall designs are not only visually pleasing, but also please the nose! Three different variants, printed with mountain hay and daisy, lavender or cornflowers bring delicate flavours of nature into your rooms.

### **CREATIVE WALL DESIGN PRINTED ELEMENTS SPRUCE**

The new printed GALLERIA elements present a product that goes far beyond the visual effects of wood and combines a contemporary, graphical design with the natural material - executed on heavily brushed spruce (on request also possible on natural wood panels).

Whether for home or on a larger scale for stylistic effect: The selection of designs can give form to a variety of interior furnishing ideas and transfers the graphic elements in sharp focus to the wall or the furniture.





















WALL CLADDING GALLERIA IMPRESSION CUBE FURNITURE

### ELEMENT





#### FLOOR<sup>S</sup> ELEMENT<sup>S</sup> DOOR<sup>S</sup> STAIR<sup>S</sup> ACOUSTIC<sup>S</sup>

Admonter Holzindustrie AG Sägestraße 539, 8911 Admont, Austria Phone: + 43 (0) 3613 / 3350-0 Fax: + 43 (0) 3613 / 3350-117 E-Mail: info@admonter.at



www.admonter.at

Origin of wood: EUROPE Exception: American Walnut, American Cherry, Siberian Larch)